

CAN_IMU rev.C and Murata SCHA63X

CAN_IMU rev.C is compatible with Murata SCHA63X 6-axis gyroscope and accelerometer sensor, which has much better characteristics compared to the integrated gyroscope and accelerometer. The interconnection diagram is provided for the custom PCB (sources are available on the CAN_IMU rev.C product page)

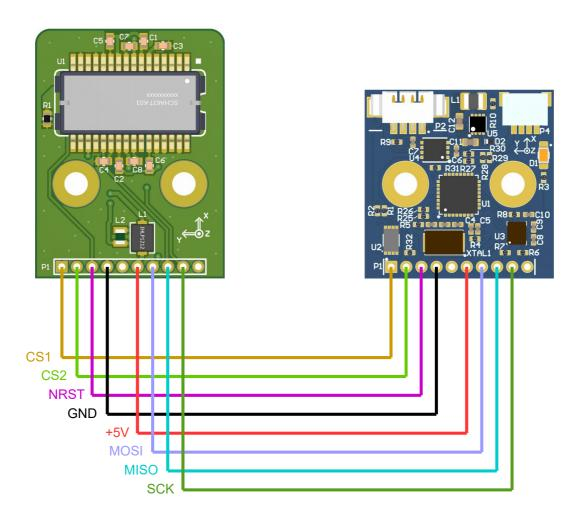


Fig.1 Connection between modules






Fig.2 Measurement Axis and Directions

The installation requires spacers of 3.9-4mm height (D5.5-6mm) on mounting holes (Fig.3)

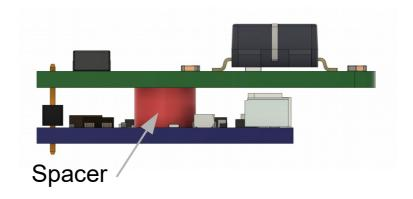


Fig.3 Spacers between boards